POLICING CULVER CITY



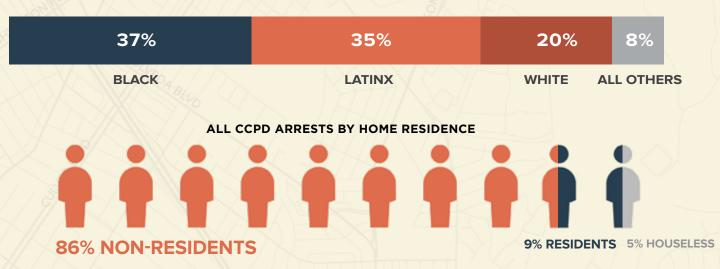
AN ANALYSIS OF ARRESTS BY THE CULVER CITY POLICE DEPARTMENT (2016-2018)

A MILLION DOLLAR HOODS REPORT

Authors: Eric Lee, MPH, Kelly Lytle Hernández, PhD, and Mariah Tso, MS Community Partner: POC for Change

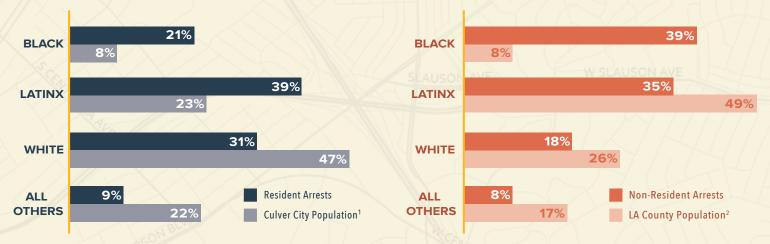
Between January 1, 2016 and July 15, 2018, the Culver City Police Department (CCPD) reported making 5,100 arrests. This report documents the significant racial disparities among those arrests. Overall, African Americans and Latinos/as comprised 72% of the people arrested by CCPD, suggesting clear racial disparities in CCPD arrest patterns in a city where the local population is but 32% African American and Latino/a. But identifying racial disparities in CCPD arrest patterns requires looking both within and beyond the local Culver City population. Among Culver City residents, African Americans comprise 8% of the local population but 21% of CCPD arrests. Similarly, Latina/os comprise 23% of the local population but 39% of all arrests among Culver City residents. However, a staggering 86% of the people arrested by CCPD do not live in Culver City. Another 5% of the people arrested by CCPD are "transient" or "homeless." In sum, more than 90% of the people arrested by CCPD are not housed Culver City residents. When compared to the Los Angeles County population, African Americans are disproportionately arrested by CCPD.

ALL CCPD ARRESTS BY RACE

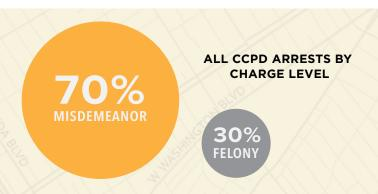


CCPD ARRESTS OF CULVER CITY RESIDENTS BY RACE

CCPD ARRESTS OF NON-RESIDENTS BY RACE



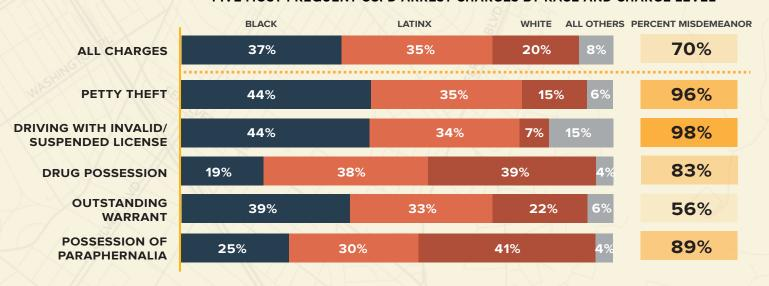
The majority of CCPD arrests are for one or more misdemeanor charges, suggesting that CCPD spends substantial time arresting people, disproportionately Black people and non-residents, on minor charges. Petty theft and driving with an invalid or suspended license are the two most-common charges among all CCPD arrests, comprising just over one-third of all arrest charges. With African Americans comprising 44% of all persons arrested on a theft or invalid/suspended license charge, these two charges are driving factors in the racial disparities found in CCPD arrest data.



TEN MOST-FREQUENT CCPD ARREST CHARGES

CHARGE CATEGORY	% OF CHARGES
PETTY THEFT	19%
DRIVING WITH INVALID/SUSPENDED LICENSE	15%
DRUG POSSESSION	12%
OUTSTANDING WARRANT	9%
POSSESSION OF PARAPHERNALIA	5%
DUI	4%
BURGLARY	4%
FRAUD/FORGERY/ID THEFT	3%
ROBBERY	3%
GRAND THEFT	2%

FIVE MOST-FREQUENT CCPD ARREST CHARGES BY RACE AND CHARGE LEVEL



Methodology: In response to a California Public Records Act request submitted by Professor Kelly Lytle Hernández, CCPD provided the MDH data team datasets including more than 20 categories of information on all arrests made by CCPD between January 1, 2016 to July 15, 2018. For this report, we utilize the following categories of information: Race, Gender, City of Home Residence, Home Zip Code, Charge Level (Misdemeanor/Felony), and Charge Code. When any single arrest includes both a misdemeanor and felony charge, the felony charge takes precedent in calculating the charge level for that given arrest.

Most-frequent charges are derived from the sum of all charges in the datasets, including single arrests with multiple charges. The most-frequent charge categories include the following charge codes: Theft (PC 484, 666, 537, and 485); Driving on Suspended License or Without a Valid License (VC 14601.1, 14601.2, and 12500); Drug Possession (HS 11377, 11350, 11550, and 11375(B); Warrants include both CCPD and Outside CCPD Warrants (all non-specific); Possession of Paraphernalia (HS 11364); DUI (VC 23152, 23153, and 23550); Burglary (PC 459 and 460); Fraud/Identity Theft (PC 470, 472, 475, 476, 503, 506, 529, and 530.5); Robbery (PC 211 and 212.5); Grand Theft (PC 487).

References

- ¹ U.S. Census Bureau (2018). ACS Demographic and Housing Estimates, American Community Survey 5-year estimates. Retrieved Table DP05 from Census Reporter Profile page for Culver City, CA "https://data.census.gov/cedsci/table?q=culver%20city,%20ca&tid=ACSDP5Y2018.DP05&hidePreview=false>"https://data.census.gov/cedsci/table?q=culver%20city,%20ca&tid=ACSDP5Y2018.DP05&hidePreview=false>"https://data.census.gov/cedsci/table?q=culver%20city,%20ca&tid=ACSDP5Y2018.DP05&hidePreview=false>"https://data.census.gov/cedsci/table?q=culver%20city,%20ca&tid=ACSDP5Y2018.DP05&hidePreview=false>"https://data.census.gov/cedsci/table?q=culver%20city,%20ca&tid=ACSDP5Y2018.DP05&hidePreview=false>"https://data.census.gov/cedsci/table?q=culver%20city,%20ca&tid=ACSDP5Y2018.DP05&hidePreview=false>"https://data.census.gov/cedsci/table?q=culver%20city,%20ca&tid=ACSDP5Y2018.DP05&hidePreview=false>"https://data.census.gov/cedsci/table?q=culver%20city,%20ca&tid=ACSDP5Y2018.DP05&hidePreview=false>"https://data.census.gov/cedsci/table?q=culver%20city,%20ca&tid=ACSDP5Y2018.DP05&hidePreview=false>"https://data.census.gov/cedsci/table?q=culver%20city,%20ca&tid=ACSDP5Y2018.DP05&hidePreview=false>"https://data.census.gov/cedsci/table?q=culver%20city,%20ca&tid=ACSDP5Y2018.DP05&hidePreview=false>"https://data.census.gov/cedsci/table?q=culver%20city,%20ca&tid=ACSDP5Y2018.DP05&hidePreview=false>"https://data.census.gov/cedsci/table?q=culver%20city,%20ca&tid=ACSDP5Y2018.DP05&hidePreview=false>"https://data.census.gov/cedsci/table?q=culver%20city,%20ca&tid=ACSDP5Y2018.DP05&hidePreview=false>"https://data.census.gov/cedsci/table?q=culver%20city,%20ca&tid=ACSDP5Y2018.DP05&hidePreview=false>"https://data.census.gov/cedsci/table?q=culver%20city,%20ca&tid=ACSDP5Y2018.DP05&hidePreview=false>"https://data.census.gov/cedsci/table?q=culver%20city,%20ca&tid=ACSDP5Y2018.DP05&hidePreview=false>"https://data.census.gov/cedsci/table?q=culver%20city,%20ca&tid=ACS
- ² U.S. Census Bureau (2018). ACS Demographic and Housing Estimates, American Community Survey 5-year estimates. Retrieved Table DP05 from Census Reporter Profile page for Los Angeles County, CA https://data.census.gov/cedsci/table?q=los%20angeles%20county&tid=ACSDP5Y2018.DP05&hidePreview=false/

Suggested Citation: Lee, E., Lytle Hernández, K., and Tso M. (2020). "Policing Culver City: An Analysis of Arrests by the Culver City Police Department 2016-2018". Los Angeles, CA. The Million Dollar Hoods Project

